

Bibliometric Analysis of the Relationship between Stress and the Built Environment (1993-2023)

Análisis bibliométrico de la relación entre el estrés y el entorno construido (1993-2023)

Received: October 26 / 2023 • Evaluated: February 12 / 2024 • Accepted: April 1 / 2024

HOW TO CITE

Şahiner-Tufan, A., & Midilli-Sarı, R. (2024). Bibliometric Analysis of the Relationship between Stress and the Built Environment (1993–2023). *Revista de Arquitectura (Bogotá), 2*6(2), 167-188. https://doi.org/10.14718/RevArq.2024.26.5611

Ayşe Şahiner-Tufan*

Karadeniz Technical University, Trabzon (Turkey) Faculty of Architecture, Department of Interior Architecture

Reyhan Midilli-Sarı**

Karadeniz Technical University, Trabzon (Turkey) Faculty of Architecture, Department of Architecture

ABSTRACT

The study aimed to determine the place, orientation, and effectiveness of stress on the built environment in the scientific literature. Bibliographic analyses were conducted by searching the Web of Science database, selecting all fields, and using the keywords "stress" and "built environment" together. Researchers examined 1,157 publications related to stress and built environment according to research fields, year of publication, language, country of publication, publication category, publication type, publication indexes, and published sources with the help of charts. The data related to architecture were also considered. Researchers ran bibliographic map analyses in VOSviewer 1.6.19 software and Biblioshiny-R Studio programs to provide visual richness and create quality maps. The bibliographic map analysis included network analysis (co-author, co-occurrence of author keywords, citation), thematic analysis, and trend topic analysis. As a result, "stress" of usage was most prominent in engineering sciences, studies in architecture were limited, and the country with the highest number of publications and citations on the subject was the USA. The quality of life, COVID-19, heat stress, and machine learning concepts were the most used keywords in recent years.

Keywords:

bibliometric analysis; Biblioshiny; built environment; stress; Vosviewer

RESUMEN

El estudio tuvo como objetivo determinar el lugar, la dirección y la eficacia del estrés en el entorno construido a partir de la literatura científica. Se realizaron análisis bibliográficos mediante búsquedas en la base de datos Web of Science seleccionando todos los campos y utilizando conjuntamente las palabras clave "stress" y "built environment". Se revisaron 1157 publicaciones relacionadas con el estrés y el entorno construido según los campos de investigación, el año de publicación, el idioma, el país de publicación, la categoría de publicación, el tipo de publicación, los índices de publicación y las fuentes publicadas con ayuda de gráficos. También se examinaron los datos relacionados con la arquitectura. Además, los investigadores efectuaron análisis de mapas bibliográficos en los programas VOSviewer 1.6.19 y Biblioshiny-R Studio para proporcionar riqueza visual y generar mapas de calidad. El análisis de mapas bibliográficos incluyó análisis de redes (coautores, palabras clave de coautores, citas), análisis temáticos y análisis de tendencias temáticas. Como resultado, el "estrés" del uso fue más notorio en las ciencias de la ingeniería, los estudios en arquitectura fueron limitados y el país con mayor número de publicaciones y citas sobre el tema fue Estados Unidos. Los conceptos de calidad de vida, covid-19, estrés térmico y aprendizaje automático fueron las palabras clave más utilizadas en los últimos años.

Palabras clave:

análisis bibliométrico; Biblioshiny; entorno construido; estrés; Vosviewer

👴 BSc and MSc, Department of Interior Architecture, Karadeniz Technical University, Trabzon (Turkey). https://scholar.google.com/citations?user=k2Tcl2lAAAAJ&hl=t
 https://orcid.org/0000-0003-4260-3013
 aysesahiner@ktu.edu.tr aysesahinertufan@gmail.com

BSc, MSc, and PhD, Department of Architecture, Karadeniz Technical University, Trabzon (Turkey). citations?user=AWfAk-0AAAAJ&hl=tr https://scholar.goog https://orcid.org/ 0000-0002-9069-5656
 rmidili@ktu.edu.tr remidilli@hotmail.com



INTRODUCTION

Modern times have begun to be called the age of stress, as stresses that deeply affect human life, such as mourning, separation, and illness, as well as daily stresses like work stress, urban stress, and hospital stress, have gradually increased. This situation, which causes diseases that negatively affect health and can result in death in later stages, appears as a health problem that needs to be emphasized in every field, and solutions should be developed.

The concept of stress, which has multifaceted and complex meanings, has been used in many branches of science, such as medicine, psychology, and sociology, from the past to the present. Used in the past to mean trouble, disaster, power, pressure, and difficulty, it has also been expressed as the basis of poor health as time progresses (Cofer & Appley, 1964; Lazarus & Folkman, 1984; Ünlü, 1998). In fields such as engineering and physics, it is stated as the resistance and tension of the substance, material, or structure (Umamaheshwer Rao et al., 2016). Stress, a pandemic public health problem (Beil & Hanes, 2013), is defined as the body's non-specific response to any demand placed on it (Selye, 1976). While stress affects the body's well-being, it also causes energy depletion and a poor quality of life (Baum et al., 1985). Besides, environmental stimuli such as poverty, crowds, and noise cause stress. In this case, stress also occurs when human-environment interaction results in a negative experience (Bilotta & Evans, 2015). In architecture, the discipline of designing healthy, comfortable, and safe spaces for people, researchers have tried to establish relationships between stress and the built environment from an interdisciplinary approach. They have studied how people cope with environmental stressors and react to stimuli (Rapoport, 1978; Rashid & Zimring, 2008).

Research on nature has determined the basis of the relationship between humans and the environment. Various studies have proven that the built environment affects people physically and psychologically (Göregenli, 2010; Günal, 2006; Morval, 1985). While the built environment can become a stressor, it can also contribute to reducing existing stress with some precautions (McEwen & Stellar, 1993).

Stress, which depends on environmental sensation, organism, and cultural factors, has a cumulative feature. Different lifestyles, perceptions, cultures, quality of life, and events can also create differences in stress levels. According to Ünlü (1998), the freedom to choose the built environment and the suitability of the built environment for the person show the qualities of the physical pattern. The level of stimulus in the built environment can affect people differently. While low stimulation may cause the environment to be perceived as ordinary, tedious, or

gloomy, excessive stimulation may cause a lack of concentration and distraction (Kutlu, 2018).

As the researchers began to discuss the effects of the built environment on human health, it seems that theories and design approaches have emerged to reduce stress or cope with existing stress in architectural surroundings. These are Psychoevolutionary Theory (Ulrich, 1983), Healing Environment (Ulrich, 1984), Salutogenic Approach (Antonovsky, 1987), Stress Reduction Theory (Ulrich, 1983), Restorative Environment (Kaplan, 1995), Samueli Institute-Optimal Healing Environment (Ghazali & Abbas, 2012), and Supportive Design Approach (Dilani, 2008). Ulrich (1984) carried out studies in this field, developed various theories and approaches, and associated his studies on nature regarding stress to the built environment. His studies concluded that the natural environment and landscapes were good for negative situations like stress. He emphasized that the characteristics of nature should be associated with the built environment. In addition, various researchers have stated that spaces that encourage and engage people both mentally and socially are away from noise, benefit from daylight, are supported by aesthetic and artistic elements, and provide confidence have positive effects on stress (Dilani, 2015; Eriksson, 2016; Heerwagen et al., 1995; Karaca, 2018).

In addition to scientific studies on stress, limited bibliometric studies evaluate data on the subject Some of these include studies in the scientific area of neuroarchitecture, another approach suggesting that the built environment's stresscausing parameters affect human physical health (Ghamari & Sharifi, 2021; Ghamari et al., 2021). However, more detailed studies on the subject have not been conducted. In this regard, the framework of the study is to show the development of the relationship between stress and the built environment over the years in the scientific literature to emphasize its importance in the built environment because stress is a concept on the agenda and closely related to health and to identify the most discussed and missing points. In this context, the study aims to perform a bibliometric analysis of the scientific literature by questioning the concepts of "stress" and "built environment" together. Thus, information has been obtained on the main topics and discussion areas regarding stress and the built environment in the scientific field, the influential countries and authors in the field, the essential publications in the literature, and the most used keywords by year.

Depending on how stress is perceived, it has positive or negative effects on the person, which are manifested through the built environment, or in other words, architecture. Considering the built environment's impact on human-space interaction, the place of architecture studies in the scientific literature is also important. For this reason, additional analyses were conducted to determine the place of architecture within this field and its prominent publications.

Bibliometric analysis is a method involving statistical data to evaluate the development trends of the current situation in a scientific field and to predict their future direction (Biswas et al., 2021; Okubo, 1997). Researchers use bibliometric methods to create structural images of scientific fields and contribute to creating objective sources for evaluating scientific literature (Storer & Crane, 1977). Bibliometric methods have two areas of use: performance analysis/bibliographic analysis and science mapping/bibliographic mapping. While performance of authors and institutions, science mapping reveals the structure and variables of the scientific field (Zupic & Cater, 2015). Bibliometric research is carried out in many fields based on particular databases such as WoS, Scopus, PubMed, DBLP, and Google Scholar (Biswas et al., 2021).

Software tools developed to perform bibliometric analysis are Excel, Bibexcel, Sitkis, CiteScape, IN-SPIRE, CitNetExplorer, SciMAT, Sci2, VOSviewer, HisCite, Gephi, Pajek, UCINET, iGraph, and Biblioshiny (Emsen, 2022; Gürel, 2022). These programs may or may not work, depending on their file extensions. In addition, the program must be supported by another piece of software (Emsen, 2022). The analyses of this study were completed using VOSviewer 1.6.19 software and Biblioshiny-R Studio for visual richness purposes.

METHODS

Bibliometric analysis, a quantitative research method, was used in the study. The bibliometric analysis method, a crucial step in identifying gaps in the fields, is becoming increasingly common as it reveals the parameters that determine the quality of research

	Figure 1. Research structure
Data Collection	 Determining Concepts "stress" and "built environment" "all fields" Determining the Data Collection Tool Web of Science(WoS) Determining the Software Tool VOSviewer R Studio-Biblioshiny
Data Analysis	 Bibliographic Analysis through WoS Distribution According to Research Areas Publication Year Language Country of Publication Scanned Indexes Documents Published Citation Bibliographic Analysis in the Field of Architecture through WoS Publication Year Language Country of Publication Scanned Indexes
	 Bibliographic Maps through VOSviewer Co-authorship/authors Network Analysis Co-occurrence/author Keywords Network Analysis Citation/author Network Analysis Citation/country Network Analysis Co-citation/cited Authors Network Analysis Bibliographic Maps through R Studio-Biblioshiny Word-Trend Topic Analysis Thematic Map Analysis

Source: authors' elaboration.



(Abdullah & Sofyan, 2023). Recently, as in many other fields, there have been studies in which bibliometric analyses are made in architecture (Burkut, 2023; Varshabi et al., 2022). The study aims to perform a bibliometric analysis of the scientific literature by searching the concepts of "stress" and "built environment" together. In this context, since the study will determine the place, trend, and effectiveness of publications containing the stress-built environment relationship in the world literature, it is thought that the study will contribute to similar studies to be conducted in the future and will be a guide for researchers who will design research in this field. The study consists of data collection and analysis stages. We determined research concepts, data collection tools, and software tools in the data collection stage. In the data analysis phase, while the bibliographic analysis phase consists of analyzing the information obtained from Web of Science by converting it into a table, the bibliographic maps phase includes analyses on maps obtained through VoSviewer and Biblioshiny-R Studio (Figure 1).

Data Collection

The data collection process was performed in the Web of Science database between 1 and 31 July 2023 for reasons such as providing comprehensive content from different disciplines, covering high-impact journals, being able to scan, providing quality analysis content, and being widely used (Li et al., 2018). As a result of the research conducted by selecting "all fields" in the WoS database and using the keywords "stress" and "built environment" together, we reached 1,157 scientific publications. Since the concept of stress is interdisciplinary, there was no category limitation. Moreover, there were no restrictions regarding publication year and scientific publication type during the search. In addition, a narrowing process was carried out to examine the publications in architecture, reaching 36 publications.

VoSviewer and Biblioshiny-R Studio software were preferred in the study to provide more functional, larger, and higher quality maps and to create different visual richness. VOSviewer was designed to create and visualize bibliometric networks (Van Eck & Waltman, 2010). Additionally, the software, run online via the web page (Moral-Muñoz et al., 2020), enables scientific research to be conducted together with existing or researcher-generated data by using data such as author, country, journal, citation, and keywords, and researchers can use the program for network visualization, overlay visualization, and density visualization analysis (Abdullah & Sofyan, 2023; Van Eck & Waltman, 2010).

Biblioshiny combines the ease of use of Bibliometrics and Shiny programs, making it possible to perform analyses and visualize documents obtained from various databases (Huang et al., 2021). The program, running through RStudio, is frequently used because it offers high data visualization options (Aria & Cuccurullo, 2017).

Data Analysis

Data analysis was discussed under performance (bibliometric) analysis and science (bibliographic) mapping. In the bibliometric analysis of scientific publications on stress and the built environment, we created tables regarding the distribution of studies according to research areas, publication year, language, country of publication, publication category, publication type, publication indexes, citations, and published sources through data obtained from the WoS database. In addition, a bibliographic analysis of studies conducted in architectural science was also carried out. The study's publication year, country of publication, publication category, publication indexes, citations, and published sources were obtained from the WoS database, and the results are presented in tables.

The bibliographic mapping section visualized the data obtained from the WoS database using VoSviewer and Biblioshiny-R Studio software. Common author network analysis, co-occurrence keyword network analysis, authors' citation network analysis, countries' citation network analysis, and authors' co-citation network analysis were achieved through VoSviewer software. Co-author analysis is called the concrete expression of collaborations in scientific research. Co-occurrence keyword analysis refers to the concepts used in the publications considered to be central in the publications examined. As the frequency of the occurrence of concepts increases, the strength of the connection increases. Citation analysis was used to classify publications, detect their spread in the network, and reveal their relationships with each other. Analyses were performed specifically for authors, institutions, and countries (Arslan, 2022).

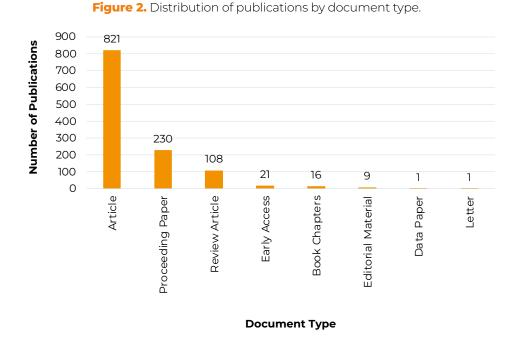
Researchers analyzed Trend Topic and Thematic Map using Biblioshiny software. In Trend Topic analysis, you can see how frequently keywords are used according to years. Dark and large circles with a color tone going from light to dark in different sizes show high density. The authors applied a clustering algorithm to the keyword network in Thematic Map analysis. Each cluster is represented on a graph of centrality, density, and the form of four themes. The motor theme represents the highly efficient group and is the strongest in the literature. The niche theme is widely used but not central; the simple theme is the central group that is not used much, and the developing or disappearing theme shows the group with low centrality and density (Bibliometrix, 2023).

RESULTS

Bibliographic Analysis Results

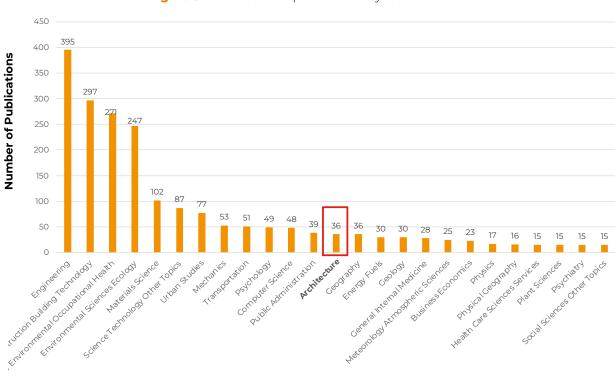
With the keywords determined by selecting "all fields" in the WoS database, the search obtained 1,157 scientific publications published between

1991 and 2023. When examining the publications, we found 821 articles, 230 proceedings, 108 review articles, 21 early access articles, 16 book chapters, nine editorial content pieces, one data paper, and one letter from a different discipline (Figure 2).



Source: visualized in Microsoft Excel based on WoS database results (2023).

When the distribution of the publications obtained from the research with the keywords "stress" and "built environment" was examined according to research areas, most publications were made in engineering, with 395 publications, and construction technology, with 297 publications. There were 271 publications in public environment and occupational health, 247 in environmental sciences and ecology, 102 in materials science, and 87 in science, technology, and other subjects. Architecture ranked 13th with 36 publications (Figure 3).



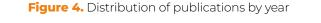


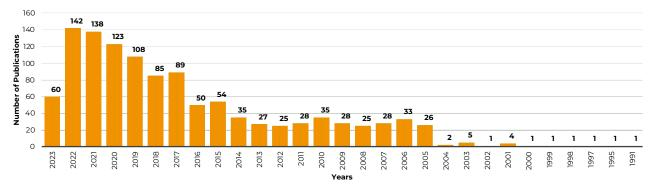
Source: visualized in Microsoft Excel based on WoS database results (2023).

Research Areas



There has been an increase in recent years when the distribution of publications by year was examined (Figure 4). As of 2017, publications in the last seven years constituted 64.4% of the studies conducted between 1991 and 2023. While the number of publications was in single digits between 1991 and 2004, it increased to double digits between 2005 and 2018. While the publications were high in 2022, they were low in 1991-2000. The severe increase in publications in 2019 and 2022, especially in social sciences and humanities, has been inevitably related to the pandemic the world experienced in 2019.





Source: visualized in Microsoft Excel based on WoS database results (2023).

Various languages were used in scientific language analysis. However, it is noteworthy that most studies (1,142) were in English. Six publications were in German, two in Chinese, two in Portuguese, and Icelandic, Italian, Persian, Russian, and Turkish had one paper each (Figure 5). The fact that English is the official language of many countries and the most spoken language in the world has also affected the language of dissemination.

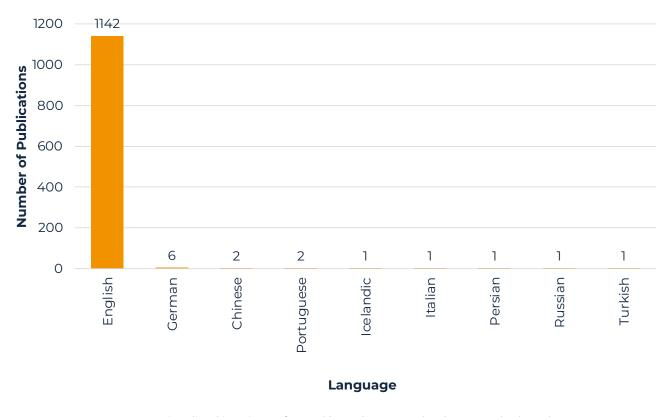


Figure 5. The writing language of the publications

Source: visualized in Microsoft Excel based on WoS database results (2023).

When examined by country, publications on stress and the built environment were predominantly made in the United States (365), followed by The People's Republic of China (154), England (92), Australia (91), Italy and the Netherlands (55, each), Germany (48), Canada (46), Spain (36), and Japan (30) (Figure 6).

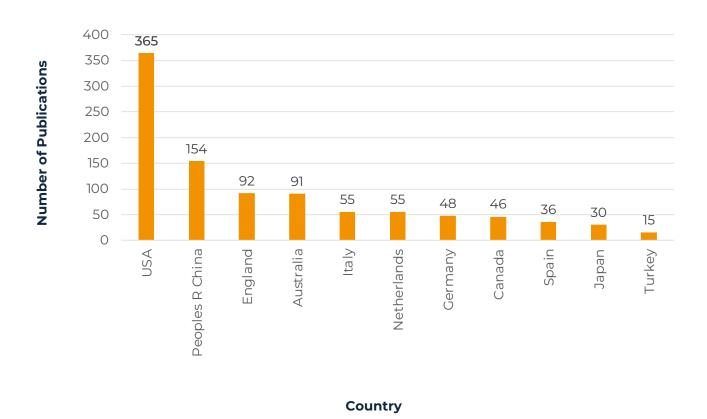


Figure 6. Distribution of publications by country

Source: visualized in Microsoft Excel based on WoS database results (2023).

When investigating the distribution of publications according to indexes (Table 1), there were 608 publications with the SCI-EXPANDED index, 476 with the SSCI index, and 216 with the CPCI-S index. ESCI with 142 publications, CPCI-SSH with 37 publications, A&HCI with 19 publications, BKCI-S with 12 publications, and BKCI-SSH with ten publica-

tions followed them. Considering Table 1, many studies were conducted in medicine, natural and applied sciences, and social sciences. The scarcity of publications in the arts and humanities draws attention. One of the most important reasons for this is that the concept of stress, being interdisciplinary, has its origins in medicine and psychology.

Web of Science Index	Number of Publications	Publication Rate
Science Citation Index Expanded (SCI-EXPANDED)	608	52.550
Social Sciences Citation Index (SSCI)	476	41.141
Conference Proceedings Citation Index-Science (CPCI-S)	216	18.669
Emerging Sources Citation Index (ESCI)	142	12.273
Conference Proceedings Citation Index-Social Science & Humanities (CPCI-SSH)	37	3.198
Arts & Humanities Citation Index (A&HCI)	19	1.642
Book Citation Index-Science (BKCI-S)	12	1.037
Book Citation Index-Social Sciences & Humanities (BKCI-SSH)	10	0.864

Table 1. Distribution of publications by index

Source: authors' elaboration based on WoS database results (2023).

When looking at the distribution of scientific studies according to documents, there are 127 studies in the book *WIT Transactions on the Built Environment*, 58 studies in the journal *Indoor and Built Environment*, 40 studies in the journal *Frontiers in Built Environ*- ment, and 39 studies in International Journal of Environmental Research and Public Health (Table 2). When examining the journal contents, the book chapters in WIT Transactions on the Built Environment were based on structure, engineering, and material science.



The publications in Indoor and Built Environment were shaped by construction technology, engineering and public environment, and occupational health issues. Publications on construction and engineering were also made in *Frontiers in Built Environment*. The *International Journal of Environmental Research* and Public Health included environmental sciences, ecology, public environment, and occupational health studies. Although the number of publications was low, citations were relatively high in the International Journal of Environmental Research and Public Health and Building and Environment.

	r of ions tion		tion r of ns		Distribution of the Number of Citations per Year			
Journal Name	Number of Publications	Publication Rate	Number of Citations	2019	2020	2021	2022	2023
WIT Transactions on the Built Environment	127	10.977	183	23	20	23	17	8
Indoor and Built Environment	58	5.013	716	52	89	147	185	119
Frontiers in Built Environment	40	3.457	263	11	32	65	93	61
International Journal of Environmental Research and Public Health	39	3.371	1976	187	254	488	522	292
Building and Environment	27	2.334	1004	62	117	191	241	142
Sustainability	20	1.729	137	3	7	36	50	41
High-Performance Structures and Materials III	18	1.556	38	6	1	3	3	3
Health Place	15	1.296	454	45	59	97	90	55
HERD Health Environments Research Design Journal	15	1.296	183	18	25	34	40	28
Science and Technology for the Built Environment	13	1.124	76	3	16	13	21	19

Table 2. Distribution of scientific studies according to the documents published

Source: authors' elaboration based on WoS database results (2023).

Table 3 shows the top 10 most cited publications. The article "The Built Environment and Mental Health," published in 2003 in the Journal of Urban Health: Bulletin of the New York Academy of Medicine, ranked first with 670 citations. In the article, which was a compilation study, the effects of problems arising from crowding, noise, privacy, furniture configuration, daylight, air quality, personal control, social support, and restoration parameters in the built environment on mental health were discussed, citing information from various user groups in residential and institutional environments.

Table 3. Most cited publications

Sequence Number	Publication Name	Year of Publication	Number of Citations
1	The Built Environment and Mental Health	2003	670
2	Mental Health Benefits of Long-Term Exposure to Residential Green and Blue Spaces: A Systematic Review	2015	578
3	Environmental Preference and Restoration: (How) Are They Related?	2003	479
4	Are Neighbourhood Characteristics Associated with Depressive Symptoms? A Review of Evidence	2008	458
5	Urban Green Space and Its Impact on Human Health	2018	435
6	Noise and Well-Being in Urban Residential Environments: The Potential Role of Perceived Availability to Nearby Green Areas	2007	353

Continue in the next page »

Sequence Number	Publication Name	Year of Publication	Number of Citations
7	Workspace Satisfaction: The Privacy-Communication Trade-off in Open-Plan Offices	2013	335
8	Exposure to Greenness and Mortality in a Nationwide Prospective Cohort Study of Women	2016	294
9	Landscape And Well-Being: A Scoping Study on The Health- Promoting Impact of Outdoor Environments	2010	282
10	Cultivation and Sequencing of Rumen Microbiome Members from the Hungate1000 Collection	2018	251

Source: Authors' elaboration based on WoS database results (2023).

The article "Mental Health Benefits of Long-Term Exposure to Residential Green and Blue Spaces: A Systematic Review," the 2nd most cited publication with 578 citations, was published in the International Journal of Environmental Research and Public Health" in 2015. The bibliometric study aims to determine the effect of green and blue spaces on human mental health. Twenty-eight studies were reviewed, with PRISMA used to report reviews and analyses. While the study found a limited cause-and-effect relationship between adults' mental health and the green environment, the evidence was insufficient for children. Studies on the effect of blue spaces on mental health were also quite limited.

At the same time, the results obtained from different existing studies often varied depending on factors such as gender, social class, and physical activity, among others. "Environmental Preference and Restoration: (How) Are They Related?" was the 3rd most cited publication, with 479 citations. In the article published in the Journal of Environmental Psychology in 2003, the authors examined the connection between environmental preferences and psychological healing. After a horror movie, they showed the participants videos featuring the built and natural environment. They asked participants to rate these videos according to beauty, naturalness, etc. Additionally, a concentration test was performed after watching an environmental video. While natural environments were found to be more beautiful than built environments. it was determined that natural environments were better for people and increased concentration. A study revealed that emotional wellbeing was associated with preferring to be in natural environments.

When we examine the top 3 articles, we see that natural environments are better for people's mental health than built environments. The first study presented a broader framework regarding the built environment by touching on the parameters of the built environment. The fact that it was literature for future studies and was one of the first studies on the subject in the early 2000s was among the reasons why it was the most cited publication. Apart from this, experimental studies in the relevant literature also attracted the attention of researchers. Notably, these studies were also related to architecture but appeared in journals scanned in medicine, psychology, health, and public health. Thus, the relationship between stress and the built environment, which started to be discussed in the late 1900s, has been closely associated with architecture in recent years.

Bibliographic Analysis Results in Architecture

When an evaluation was explicitly made about publications in architecture, it is seen that the first publication was made in 2002. Additionally, the small number of publications showed that the studies in this field were new. The increase in stress today has revealed the need for studies in this area. Again, we can see that studies in architecture increased in 2019 and 2020 (Table 4). We think that the COVID-19 pandemic that occurred worldwide during this period may be one of the reasons for the increase in the number of publications. Curfews, social distancing, withdrawal from social life, working from home, illness, and death have caused a significant increase in stress. Therefore, these situations have affected the formation of living spaces.

Another striking issue was the high number of papers. The publication of these studies in the CPCI confirms this data. When looking at the distribution of scientific studies according to documents, there were seven studies at the conference named *IOP Conference Series Earth And Environmental Science*," five at the conference named *Sustainable Built Environment D A Ch Conference 2019 Sbe19 Graz*, five in *WIT Transactions on the Built Environment*, four in *Archnet Ijar International Journal of Architectural Research*, and four in *Journal of Interior Design*.



Document Number of **Distribution of** Web of Country **Publications by** Туре (first **Citations by Year Science Index** Year (last five) three) (last five) Proceeding Paper **Book Chapters** Australia CPCISSH CPCI-S Article Austria A&HCI 2019 2020 2022 2023 2019 2020 2022 2023 USA ESCI 2021 2021 14 2 3 10 20 8 5 1 1 0 6 6 12 25 49 54 44 20 19 4

Table 4. Information about the field of architecture

Source: Author's elaboration based on WoS database results (2023).

Table 5 shows the top 10 most cited publications in architectural areas. The book chapter "Soundscapes, Human Restoration, and Quality of Life," the most cited among these publications, was published in 2016. The study explored the idea that access to highquality acoustic environments may have a role in well-being, quality of life, and environmental health. A high-quality acoustic environment provided direct restoration, and the person exposed to high noise had access to quiet places in or around the house. These were the two types of restoration that the authors emphasized. Reducing noise had effects such as reducing sleep quality, blood pressure, and stress.

Sequence Number	Publication Name	Year of Publication	Number of Citations
]	Soundscapes, Human Restoration, and Quality of Life	2016	33
2	Benefits From Wood Interior in a Hospital Room: A Preference Study	2013	23
3	A Critical Review on the Impact of Built Environment on Users' Measured Brain Activity	2020	19
4	Integrating Algae Building Technology in The Built Environment: A Cost and Benefit Perspective	2020	19
5	Light Rail Transit and Land Use in Qatar: An Integrated Planning Strategy for Al-Qassar's Tod	2018	12
6	Patient Needs and Environments for Cancer Infusion Treatment	2017	11
7	Reducing Water Footprint of Building Sector: Concrete with Seawater and Marine Aggregates	2019	8
8	Diy Biophilia: Development of the Biophilic Interior Design Matrix as a Design Tool	2019	7
9	Environmental Performance-Driven Urban Design: Parametric Design Method for the Integration of Daylight and Urban Comfort Analysis in Cold Climates	2019	7
10	History Matters: The Origins of Biophilic Design of Innovative Learning Spaces in Traditional Architecture	2018	6

Table 5. Most cited publications in architecture

Source: Authors' elaboration based on WoS database results (2023).

The article "Benefits from Wood Interior in a Hospital Room: A Preference Study" was published in *Architectural Science Review* in 2014. The study touching on biophilic design was performed to investigate the preference for natural wood in patient rooms. Considering that biophilic environments would contribute to the healing effect of the physical environment, employees were asked to evaluate photographs of patient rooms with different amounts and different wood arrangements on their surfaces in a survey. Rooms with moderate amounts of wood were preferred, while all wooden surfaces were not appreciated.

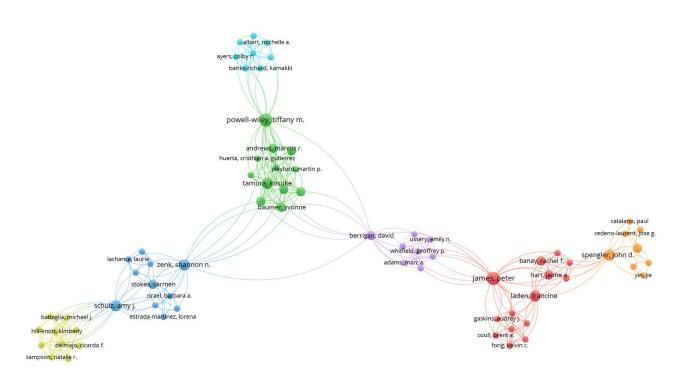
The article "A Critical Review on the Impact of Built Environment on Users' Measured Brain Activity," published in Architectural Science *Review* in 2021, aims to investigate the impact of the built environment on the mental state of the user, focusing on measured brain activities to indicate the momentary state of mind. The study says the human brain has higher stress levels in built environments and is more meditative in natural environments. According to the literature reviewed, encouraging more research focused on design features, necessary studies to integrate nature into the built environment, and innovative designs with instantaneous brain activity measurements that can relate building function to the measured mental state will contribute to creating positive effects on the human brain. Thus, it is possible to talk about healthier environments.

Considering the studies in the top three, we can see that they are more specialized. While the first study discussed the effect of noise on stress levels, the second focused on biophilic design and mental health, and the third focused on neuroarchitecture. It is also clear that the built environment has both stress-inducing and stress-relieving potential.

Bibliographic Map Results

To determine the relationship between the authors of scientific studies using the keywords "stress" and "built environment" together, the researchers created a network map with the criterion that an author should have at least one publication and at least five citations. We identified 2,392 authors meeting this criterion. Considering the most linked authors, according to the criteria, seven clusters comprised 71 names and 327 links. Each color on the map represents a cluster, and each circle represents an author (Figure 7). The size of the circles shows that the total number of co-authorship relationships is high. Among the seven separate clusters, there are 14 co-authors in the first, 12 in the second, 11 in the third, 10 in the fourth, and 8 in the fifth and seventh. Power-Wiley, Zenk, Schulz, Tamura, Berrigan, James, and Laden stand out among these authors. The authors with the most works are Boland, Kim, Lam, Sawodny, Sobek, and Wang. There is no overlap between the most connected authors and the most published authors.

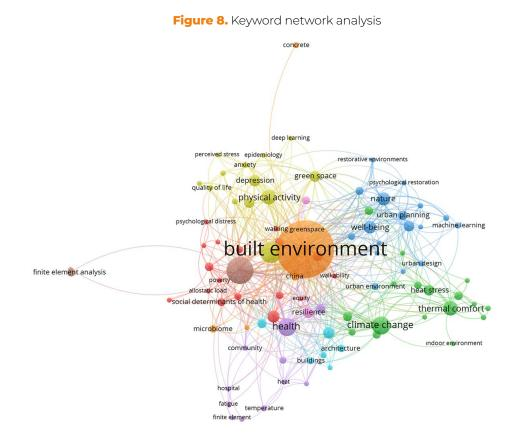




Source: visualized with Network Visualization in VOSviewer (2023).

To analyze the keywords used in scientific studies, a keyword must be mentioned at least five times. So, out of 3,817 keywords, 95 met the threshold. According to the criteria determined in the analysis, nine separate clusters formed 92 keywords, 490 links, and 765 total link strengths (Figure 8). In keyword network analysis, the size of the circles shows the most frequently discussed topics, while the words that come together under the same color and form clusters show that they are closely related.





Source: visualized with Network Visualization in VOSviewer (2023).

According to the network map, when we analyzed the most used keywords, "built environment" was used 155 times, with 75 links and 218 total link strength. "Stress" was used 53 times, with 46 links and 93 link strength. Other keywords included "mental health" (39), "health" (31), "climate change" (31), "thermal comfort" (23), "physical activity" (23), "nature" (19), and "wellbeing" (18) (Table 6).

Cluster Group	Vocabulary Item	Keywords	Occurrences	Total Link Strength
		Allostatic Load	5	9
		Bicycling	5	6
		COVID-19	17	29
		Equity	5	5
		Health disparities	8	15
		Neighborhood	11	24
	17	Neighborhood environment	5	8
۶۲٦		Neighborhoods	8	11
Cluster 1		Poverty	5	12
Ū		Psychological distress	5	5
		Public health	9	12
		Social capital	5	3
		Social determinants of health	10	13
		Urban health	11	14
		Walkability	5	10
		Walking	6	7
		Wellbeing	13	27

Table 6. Occurrences and total link strength in co-occurrence-author keywords network analysis

Continue in the next page »

				Strength
		Adaptation	10	15
		Biophilia	11	19
ľ		Cities	6	12
		Climate change	31	42
		Climate change adaptation	6	6
		Heat stress	14	14
		Indoor environment	5	2
7 2		Outdoor thermal comfort	11	11
Cluster 2	17	Productivity	5	6
CIL		Sustainability	12	23
		Sustainable development	5	5
		Thermal comfort	23	24
		Thermal stress	5	2
		Urban climate	5	4
		Urban heat island	9	15
		Urban microclimate	6	6
		Urbanization	8	13
		Biophilic design	14	28
		Emotion	5	9
		Environmental psychology	10	20
		Happiness	5	5
		Machine learning	7	6
		Natural environment	8	18
		Nature	19	34
м		Neuroscience	5	7
Cluster 3	17	Psychological restoration	5	15
Clu		Restorative environment	6	13
		Restorative environments	5	12
		Urban design	7]]
		Urban environment	8	7
		Urban parks	5	5
		Urban planning	13	21
		Virtual reality	7	12
		Well-being	18	17
		Air pollution	7	11
		Anxiety	7	12
		Deep learning	5	4
		Depression	16	26
		Diabetes	6	10
4		Epidemiology	5	6
Cluster 4	13	Green space	15	29
Clus		Mental health	39	68
-		Obesity	14	17
		Perceived stress	5	6
		Physical activity		38
		Quality of life	6	
		Social determinants	5	9

Continue in the next page »



Cluster Group	Vocabulary Item	Keywords	Occurrences	Total Link Strength
		Community	6	14
		Fatigue	5	5
		Finite element	5	3
		Health	31	54
L L		Heat	5	12
Cluster 5	11	Hospital	5	4
Ū		Risk assessment	5	9
		Stiffness	5	3
		Temperature	7	6
		Urban	12	24
		Vulnerability	8	13
	6	Architecture	9	9
0		Buildings	8	7
Cluster 6		Design	7	10
clus		Environment	12	20
Ū		Evidence-based design	16	19
		Noise	5	7
		Built environment	155	218
r 7		China	11	17
Cluster 7	5	Concrete	7	1
Ū		Microbiome	9	9
		Social environment	5	11
8		Displacement	5	2
Cluster 8	3	Finite element	5	3
C		Stress	53	93
о D		Children	10	9
Cluster 9	3	Greenspace	6	14
ī		Resilience	15	21

Source: authors' elaboration using on VOSviewer results (2023).

We distributed keyword usage by year through Biblioshiny-R Studio. When the authors examined the distribution, they saw that "quality of life" was frequently used as a keyword in 2023 in searches with a minimum frequency of five words. In 2022, "COVID-19," "heat stress," and "machine learning" came to the fore. We saw that "mental health," "well-being," and "nature" were used more frequently in 2021. The year in which the "stress," "built environment," and "climate change" concepts intensified was 2019 (Figure 9).

In the search made using "stress" and "built environment," the leading self-evaluations of scientific studies were collected in eight clusters in the thematic map made with Biblioshiny-R Studio (Figure 10). When we investigated these clusters, "stress," "built environment," and "temperature," which were

included in the Motor Theme and formed the fiction of the work, came to the fore. In other words, these concepts show the themes extensively used in the literature that are highly productive in the research. "Strength" was in the Niche Theme, which includes a widely used but not central theme. This field can be more closely associated with the scientific area of engineering and construction. The themes that are developing or are about to disappear include "resistance," "communities," and "damage." It is possible to talk mainly about engineering and construction for these themes. The Simple Theme includes "behavior." This indicates that the concept is central and related to those in the motor theme but is not used intensively enough. In other words, it shows the scarcity of studies on stress in the built environment regarding human behavior.

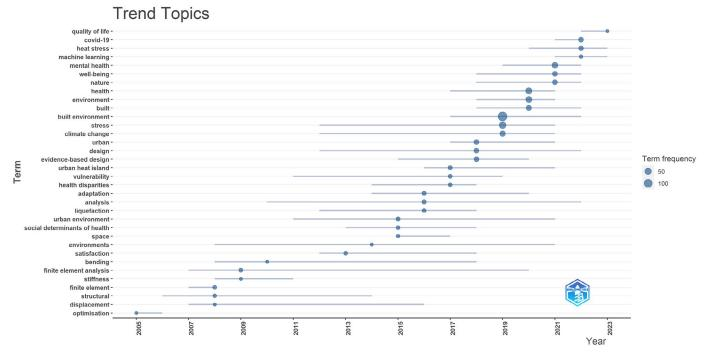


Figure 9. The situation of keywords by year

Source: generated by Biblioshiny-R Studio (2023).

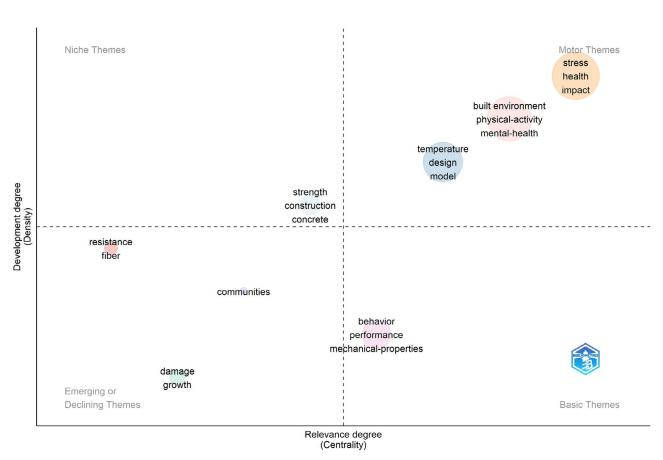


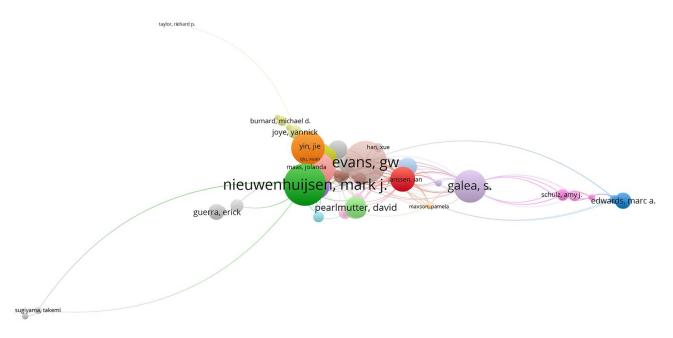
Figure 10. Thematic map of scientific studies

Source: generated by Biblioshiny-R Studio (2023).

The authors performed the citation network analysis of authors with the criterion that an author should have at least one publication and at least five citations, and they identified 2,392 authors with connections between them. Of the 1,000 authors meeting the threshold value with this criterion, there were 772 with the most connections in the network map. In the network map created with the specified criteria, we described 33 clusters between 1 and 51 authors. Among these authors, the most cited are Evans and Nieuwenhuijsen, with 670 citations, and Dadvand, Gascon, Martinez, and Triguero-mas, with 648 citations (Figure 11).







Source: visualized with Network Visualization in VOSviewer (2023).

To visualize the network map of the citations received according to the countries where the publications were made, the analysis provided with the criterion of at least one publication and five citations in a country showed that 72 out of 84 met the threshold value and 52 were the most connected. In line with these criteria, we described 14 clusters and 173 connections, and there were between one and eight countries in the sub-clusters. When we investigated the network map, the country with the most citations was the USA, with 365 publications and 10,393 citations, followed by the Netherlands, with 55 publications and 2,499 citations; the People's Republic of China, with 154 publications and 2,423 citations, Australia with 91 publications and 1,875 citations, and the United Kingdom with 91 publications and 1,498 citations (Figure 12). When we examined the number of citations and publications in the countries, partial parallelism appeared. Although the number of publications was relatively less in the Netherlands, the number of citations was higher than in countries with more publications.

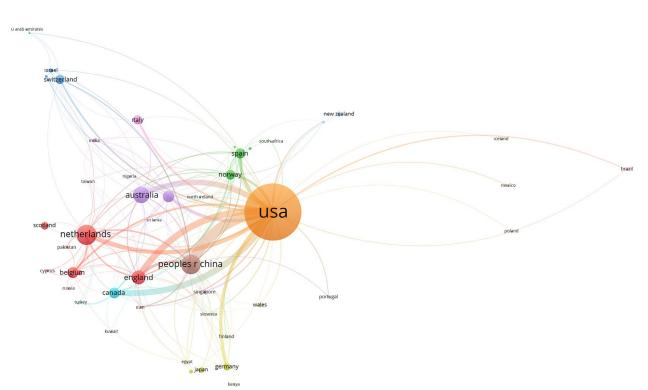
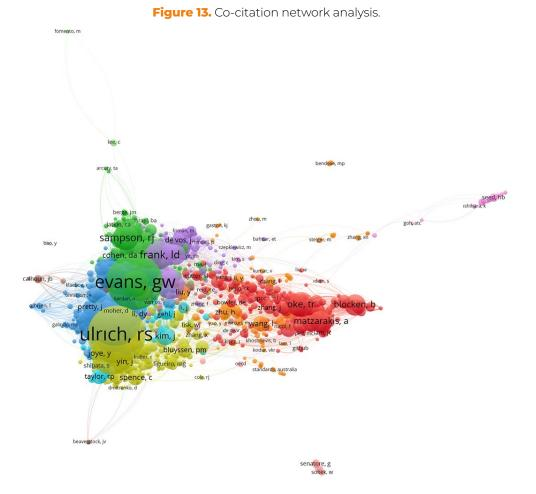


Figure 12. Citation network analysis of countries

Source: visualized with Network Visualization in VOSviewer (2023).

Researchers performed a co-citation network analysis of authors with the criterion that an author had at least five citations; 1,603 authors met the threshold value, and 1,582 having connections between them were identified. In the network map created with the specified criteria, we identified 12 clusters with between two and 338 authors. Among these authors, the most cited were Ulrich with 188 citations, Evans with 179 citations, Hartig with 162 citations, Kaplan with 110 citations, and Van Den Berg with 99 citations (Figure 13).



Source: Visualized with Network Visualization in VOSviewer (2023).

DISCUSSION

The authors performed a bibliometric analysis of scientific studies on "stress" and "built environment" in all fields worldwide. They analyzed the data obtained from the WoS database through VOSviewer and Biblioshiny-R Studio software. They think the study's goal of determining trends will guide future studies.

When considering the distribution according to research areas, there are many studies in the scientific area of engineering and construction. Studies in this field show that stress has meanings: tension, strength, force, etc. (Hayashi & Ohsaki, 2020; Megalooikonomou & Papavasileiou, 2019). The scarcity of studies in architecture is striking. Filling the gap in this field with qualified studies is crucial to providing a better quality of life in built environments.

In the distribution by years, there was a jump in the number of publications in 2019. The COVID-19 pandemic is one of the most important reasons for this result, as it has created an outstanding stress burden on people. Studies on COVID-19 have increased considerably in every field globally. In addition to medicine

(Geraiely et al., 2021), there are studies on areas such as environmental health (Mouratidis & Yiannakou, 2022), mental health (Amerio et al., 2020), education (Hu et al., 2022), and housing (Natomi et al., 2022). The world has just begun to recover from this pandemic.

Regarding the published indexes, the fact that half of the papers published in the SCI-EXPANDED index reveals the importance of the subject and its place in scientific studies. It also confirms that the studies arise in engineering and construction. The scarcity of A&HCI-indexed publications shows that the effects of stress on humans have been the subject of very few studies.

The country with the most publications and citations on the subject is the USA by a significant margin. A study conducted in 2018 (Fontelo & Liu, 2018) confirms that the number of publications and citations in the USA is relatively high in all fields. The country with the highest number of publications and citations on the subject is the USA, with a significant difference. Reasons such as being a very large state,



hosting many universities, providing serious support for academic studies, and supporting talented scientists trained in science and technology branches to work in USA universities can be counted for this result.

Considering the density of keywords, the relationship between stress, health, and wellbeing stands out. In addition, we think that the studies focused on climate change and thermal comfort are due to the search for solutions to global warming, whose effects are felt more and more daily (Suhaimi & Mahmud, 2022).

When we look at the distribution of keywords by year, recent concepts focus on quality of life, COVID-19, heat stress, and machine learning, and they have attracted the attention of researchers. In addition, the concepts of climate change, mental health, and well-being have gradually emerged. Recently, there have been

CONCLUSIONS

The study focuses on stress, which has recently emerged as an essential concept in the built environment, and questions the equivalent of scientific studies in the literature. Thus, the relationship between stress and the built environment was revealed over time. The study handled the analyses using bibliometric analysis and bibliographic mapping.

Since stress is interdisciplinary, it has a widespread impact in many research fields. It is a pivotal concept to take the necessary precautions to reduce stress in human life in the built environment, which seriously affects the quality of life, and to continue studies that develop solution proposals. Therefore, it is thought that the study will contribute to the field.

The study has its limitations. The concepts were searched on the Web of Science, the most

bibliometric studies conducted with these concepts (Öztürk Akbıyık & Arslan Selçuk, 2023; Usman & Ho, 2021). When we evaluate these concepts, we see a tendency towards design approaches that will contribute to people feeling better mentally and towards protecting and embracing nature more due to emerging pandemics, climate change, etc.

About the thematic analysis, the themes formed are more common in engineering and construction. The fact that "behavior" is close to the motor theme indicates that it is central but not dense enough. So, studies on human behavior and stress in the built environment must be increased.

When we look at the most cited publications, we encounter a comparison of built and natural environments in architecture and studies in more specialized areas such as neuroarchitecture, noise, and biophilic design.

prominent and preferred database. Since the analysis was based on a single database, a limited number of data were examined. Research results on the database may change over time. The concept of stress is versatile. For this reason, research conducted in areas without sharp distinctions may not yield sufficient results.

In the future, conducting bibliometric analyses on the factors that cause stress in the built environment in architecture may provide a solid source for researchers. In addition, new evaluations can be made by expanding data sources by scanning different databases. Moreover, in addition to the study, the scientist can closely examine the role of stress in the built environment by conducting content analysis of prominent publications. Guidelines for designing stress-reducing environments can be developed through content analysis.

CONTRIBUTIONS AND ACKNOW/LEDGMENTS

This article stems from research conducted at Karadeniz Technical University Graduate School of Natural and Applied Sciences by Ayşe Şahiner Tufan and Reyhan Midili Sarı within the framework of "The Role of Stress in Human Space Interaction: A Model Proposal for Ivf Centers." The authors of this work have made the following contributions: Ayşe Şahiner Tufan study conception, data collection, analysis, interpretation of results and Reyhan Midilli Sarı—study conception, analysis, interpretation of results. The authors declare no relevant conflicts of interest regarding the research presented.

REFERENCES

- Abdullah, K. H., & Sofyan, D. (2023). Machine learning in safety and health research: A scientometric analysis. *International Journal of Information Science and Management (IJISM), 21*(1), 17–37. https://doi.org/10.22034/ijism.2022.1977763.0
- Amerio, A., Brambilla, A., Morganti, A., Aguglia, A., Bianchi, D., Santi, F., Costantini, L., Odone, A., Costanza, A., Signorelli, C., Serafini, G., Amore, M., & Capolongo, S. (2020). COVID-19 Lockdown: housing built environment's effects on mental health. *International Journal of Environmental Research and Public Health*, 17(16), 5973. https://doi.org/10.3390/ijerph17165973
- Antonovsky, A. (1987). Unraveling the Mystery of Health: How People Manage Stress and Stay Well. Jossey-Bass.
- Aria, M., & Cuccurullo, C. (2017). Bibliometrix: an r-tool for comprehensive science mapping analysis. *Journal of Informetrics*, *11*(4), 959–975. https://doi.org/10.1016/j.joi.2017.08.007
- Arslan, E. (2022). Sosyal bilim araştırmalarında VOSviewer ile Bibliyometrik Haritalama ve örnek bir uygulama. *Anadolu Üniversitesi Sosyal Bilimler Dergisi, 22,* 33–56. https://doi.org/10.18037/ ausbd.1227291
- Baum, A., Fleming, R., & Singer, J. E. (1985). Understanding environmental stress: strategies for conceptual and methodological integration. In A. Baum & J. E. Singer (Eds.), *Advances in environmental psychology* (Vol. 5, pp. 185–205). Erlbaum Associates. https://doi.org/10.4324/9781003052944-7
- Beil, K., & Hanes, D. (2013). The influence of urban natural and built environments on physiological and psychological measures of stress— a pilot study. *International Journal of Environmental Research and Public Health*, *10*(4), 1250–1267. https://doi.org/10.3390/ijerph10041250
- Bibliometrix. (2023, July). *Biblioshiny*. https://www.bibliometrix.org/home/index.php/layout/ biblioshiny
- Bilotta, E., & Evans, G. W. (2015). Environmental stress. In L. Steg, A. E. van den Berg, & J. I. M. Groot (Eds.), *Environmental psychology: An introduction* (pp. 27–35). Wiley-Blackwell.
- Biswas, B., Sultana, Z., Priovashini, C., Ahsan, N., & Mallick, B. (2021). The emergence of residential satisfaction studies in social research: A bibliometric analysis. *Habitat International, 109*, 102336. https://doi.org/10.1016/j.habitatint.2021.102336
- Burkut, E. B. (2023). Evaluation of interior architecture education research in the Web of Science database: bibliometric and science mapping analysis. *Journal of Architectural Sciences and Applications, 8*(1), 385–405. https://doi.org/10.30785/mbud.1263207
- Cofer, C. N., & Appley, M. H. (1964). *Motivation: Theory and research*. Wiley.
- Dilani, A. (2008). Psychosocially supportive design: a salutogenic approach to the design of the physical environment. *Design and Health Scientific Review*, 1(2), 55–65. https://www.researchgate. net/publication/265349464_Psychosocially_Supportive_Design_A_Salutogenic_Approach_to_ the_Design_of_the_Physical_Environment
- Dilani, A. (2015). The beneficial health outcomes of salutogenic design. *World Health Design*, 18–35. https://dilani.org/Alan_Dilani_WHD_June_2015.pdf
- Emsen, H. H. (2022). Bilişim çağında mimarlık: tasarım, yapım ve planlama alanlarında makine öğrenimi çalışmalarının bibliyometrik analizi [Master's Thesis, Akdeniz University]. http://acikerisim.akdeniz.edu.tr/xmlui/handle/123456789/6918
- Eriksson, M. (2016). The sense of coherence in the salutogenic model of health. In M. B. Mittelmark,
 S. Sagy, M. Eriksson, G. F. Bauer, J. M. Pelikan, B. Lindström, & G. A. Espnes (Eds.), *The Handbook of Salutogenesis* (pp. 91–96). Springer. https://doi.org/10.1007/978-3-319-04600-6_11
- Fontelo, P., & Liu, F. (2018). A review of recent publication trends from top publishing countries. *Systematic reviews*, 7(1), 147. https://doi.org/10.1186/s13643-018-0819-1
- Geraiely, B., Samiei, N., Sadeghipour, P., Talasaz, A. H., Mortazavi, S. H., & Sattarzadeh Badkoubeh, R. (2021). COVID-19 and cardiovascular diseases. In N. Rezaei. (Ed.), *Coronavirus*



Disease - COVID-19. Advances in Experimental Medicine and Biology (pp. 263–291). Springer. https://doi.org/10.1007/978-3-030-63761-3_16

- Ghamari, H., & Sharifi, A. (2021). Mapping the evolutions and trends of literature on wayfinding in indoor environments. *European Journal of Investigation in Health, Psychology and Education, 11*(2), 585–606. https://doi.org/10.3390/ejihpe11020042
- Ghamari, H., Golshany, N., Naghibi Rad, P., & Behzadi F. (2021). Neuroarchitecture assessment: An overview and bibliometric analysis. *European Journal of Investigation in Health, Psychology and Education*, 11(4), 1362–1387. https://doi.org/10.3390/ejihpe11040099
- Ghazali, R., & Abbas. M. Y. (2012). Paediatric community: healing environment conducive enough? *Procedia - Social and Behavioral Sciences*, 42, 42–54. https://doi.org/10.1016/j.sbspro.2012.04.165
- Göregenli, M. (2010). Çevre psikolojisi insan ve çevre ilişkileri. İstanbul Bilgi Üniversitesi Yayınları.
- Günal, B. (2006). İnsan-mekân iletişim bağlamında konutta psiko-sosyal kalitenin irdelenmesi [Dissertation, İstanbul Technical University]. YÖK.
- Gürel, K. (2022). Yeşil binalarda kalite göstergelerinin bibliyometrik analizi. [Master's thesis, Dokuz Eylül University]. YÖK.
- Hayashi, K., & Ohsaki, M. (2020). Reinforcement learning and graph embedding for binary truss topology optimization under stress and displacement constraints. *Frontiers in Built Environment*, 6, 59. https://doi.org/10.3389/fbuil.2020.00059
- Heerwagen, J., Heubach, J., Montgomery, J., & Weimer, W. (1995). Environmental design, work, and well being: managing occupational stress through changes in the workplace environment. *AAOHN Journal, 43*(9), 458–468. https://doi.org/10.1177/216507999504300904
- Hu, P., Leo, C., Liyanapathirana, D., Mashiri, F., & Zhao, M. (2022). Student learning experience in a new education environment during the COVID-19 pandemic. *International Journal of Online Pedagogy and Course Design*, *12*, 1–15. https://doi.org/10.4018/IJOPCD.306688
- Huang, J., Duan, X., He, F., Wang, G., & Hu, X. (2021). A historical review and Bibliometric analysis of research on Weak measurement research over the past decades based on Biblioshiny. *ArXiv*, abs/2108.11375. https://doi.org/10.48550/arXiv.2108.11375
- Kaplan, S. (1995). The restorative benefits of nature: Toward an integrative framework. *Journal of Environmental Psychology*, *15*(3), 169–182. https://doi.org/10.1016/0272-4944(95)90001-2
- Karaca, E. (2018). The effects of environmental factors on space quality and human health. *Akademik Sosyal Araştırmalar Dergisi*, 67(6), 116–131. https://doi.org/10.16992/ASOS.13501
- Kutlu, R. (2018). The effects of environmental factors on space quality and human health. *TOJDAC,* 8(1), 67–78. https://doi.org/10.7456/10801100/007
- Lazarus, R., & Folkman, S. (1984). Stress, appraisal, and coping. Springer.
- Li, K., Rollins, J., & Yan, E. (2018). Web of science use in published research and review papers 1997–2017: A selective, dynamic, cross-domain, content-based analysis. *Scientometrics, 115,* 1–20. https://doi.org/10.1007/s11192-017-2622-5
- McEwen, B. S., & Stellar, E. (1993). Stress and the individual: mechanisms leading to disease. *Archives of Internal Medicine*, *153*, 2093–2101. https://doi.org/10.1001/archinte.1993.00410180039004
- Megalooikonomou, K. G., & Papavasileiou, G. S. (2019). Analytical stress-strain model for FRP-confined rectangular RC Columns. *Frontiers in Built Environment, 5,* 39. https://doi.org/10.3389/fbuil.2019.00039
- Moral-Muñoz, J. A., Herrera-Viedma, E., Santisteban-Espejo, A., & Cobo, M. J. (2020). Software tools for conducting bibliometric analysis in science: An up-to-date review. *Profesional de la información*, 29(1). https://doi.org/10.3145/epi.2020.ene.03
- Morval, J. (1985). Çevre psikolojisine giriş (N. Bilgin, Trans.). Ege Üniversitesi Basım Evi.
- Mouratidis, K., & Yiannakou, A. (2022). COVID-19 and urban planning: Built environment, health, and well-being in Greek cities before and during the pandemic. *Cities (London, England), 121,* 103491. https://doi.org/10.1016/j.cities.2021.103491

- Natomi, K., Kato, H., & Matsushita, D. (2022). Work-related stress of work from home with housemates based on residential types. *International Journal of Environmental Research and Public Health, 19*(5), 3060. https://doi.org/10.3390/ijerph19053060
- Okubo, Y. (1997). Bibliometric indicators and analysis of research systems: Methods and examples. OECD Science, Technology and Industry Working Papers 1997/1. OECD Publishing. https://doi.org/10.1787/208277770603
- Öztürk Akbıyık, S., & Arslan Selçuk, S. (2023). A bibliometric analysis on climate change and built environments. *PLANARCH - Design and Planning Research*, 7(1), 96–107. https://doi.org/10.5152/ Planarch.2023.221736
- Rapoport, A. (1978). Culture, and Subjective Effects of Stress. Urban Ecology, 3, 241–261.
- Rashid, M., & Zimring, C. (2008). A Review of the Empirical Literature on the Relationships Between Indoor Environment and Stress in Health Care and Office Settings. *Environment and Behavior*, 40, 151–190.
- Selye, H. (1976). The stress of life (Revised Ed.). McGraw-Hill.
- Storer, N., & Crane, D. (1977). Invisible colleges. Diffusion of knowledge in scientific communities. *Medical History*, 21(2), 221–222. https://doi.org/10.1017/S002572730003814X
- Suhaimi, N., & Mahmud, S. N. D. (2022). A bibliometric analysis of climate change literacy between 2001 and 2021. *Sustainability*, 14(19), 11940. https://doi.org/10.3390/su141911940
- Ulrich, R. S. (1983). Aesthetic and affective response to natural environment. In I. Altman & J. F. Wohlwill (Eds.), *Behavior and the natural environment* (pp. 85–125). Plenum Press. https://doi.org/10.1007/978-1-4613-3539-9_4
- Ulrich, R. S. (1984). View through a window may influence recovery from surgery. *Science (New York, N.Y.),* 224(4647), 420–421. https://doi.org/10.1126/science.6143402
- Umamaheshwer Rao, A. C., Vasu, V., Govindaraju, M., & Sai Srinadh, K. V. (2016). Stress corrosion cracking behavior of 7xxx aluminum alloys: A literature review. *Transactions of Nonferrous Metals Society of China*, 26(6), 1447–1471, https://doi.org/10.1016/S1003-6326(16)64220-6
- Usman, M., & Ho, Y. S. (2021). COVID-19 and the emerging research trends in environmental studies: a bibliometric evaluation. *Environmental Science and Pollution Research, 28*, 16913–16924. https://doi.org/10.1007/s11356-021-13098-z
- Ünlü, A. (1998). Çevresel tasarımda ilk kavramlar. İTÜ Mimarlık Fakültesi Baskı Atölyesi.
- Van Eck, N. J., & Waltman, L. (2010). Software survey: VOSviewer, a computer program for Bibliometric Mapping. *Scientometrics*, 84, 523–538. https://doi.org/10.1007/s11192-009-0146-3
- Varshabi, N., Arslan Selçuk, S., & Mutlu Avinç, G. (2022). Biomimicry for energy-efficient building design: A bibliometric analysis. *Biomimetics*, 7(1), 21. https://doi.org/10.3390/biomimetics7010021
- Zupic, I., & Cater, T. (2015). Bibliometric methods in management and organization. *Organizational Research Methods*, 18(3), 429–472. https://doi.org/10.1177/1094428114562629



REVISTA DE DOL. 26 No. 2 AROUITECTURA (Bogotá)

JULIO-DICIEMBRE 2024 · ISSN: 1657-0308 · E-ISSN: 2357-626X · PP. 1-272







Facultad de Diseño Centro de Investigaciones - CIFAR

Universidad Católica de Colombia (2024, julio-diciembre). *Revista de Arquitectura (Bogotá), 26*(2), 1-272. DOI: 10.14718 ISSN: 1657-0308 E-ISSN: 2357-626X

UNIVERSIDAD CATÓLICA DE COLOMBIA

Presidente Édgar Gómez Betancourt

Vicepresidente - Rector Francisco José Gómez Ortiz

Vicerrector Administrativo Édgar Gómez Ortiz

Vicerrectora Académica Idaly Barreto

Vicerrector de Talento Humano Ricardo López Blum

Director de investigaciones Edwin Daniel Durán Gaviria

Director Editorial Carlos Arturo Arias Sanabria

FACULTAD DE DISEÑO Decano

Werner Gómez Benítez 🎗

Director de docencia Jorge Gutiérrez Martínez

Directora de extensión Luz Dary Abril Jiménez

Director de investigación César Eligio-Triana

Director de gestión de calidad Augusto Forero La Rotta

Comité asesor externo Facultad de Diseño Édgar Camacho Camacho Martha Luz Salcedo Barrera Samuel Ricardo Vélez Giovanni Ferroni del Valle



Portada: Título de la imagen: **MEMORIA DE APÓSTOLES** Autor: LUIS ALBERTO MARTÍNEZ CAMACHO®

Director

Werner Gómez Benítez & Decano Facultad de Diseño Universidad Católica de Colombia Colombia Arquitecto

Editor

Doc.Arq. Rolando Cubillos-González https://orcid.org/0000-0002-9019-961X

Scopus ID: 57298294100

Editora Ejecutiva Anna Maria Cereghino-Fedrigo https://orcid.org/0000-0002-0082-1955

Editores Académicos Carolina Rodríguez-Ahumada https://orcid.org/0000-0002-3360-1465

Pilar Suescún Monroy https://orcid.org/0000-0002-4420-5775

Flor Adriana Pedraza Pacheco https://orcid.org/0000-0002-8073-0278

Mariana Ospina Ortiz https://orcid.org/0000-0002-4736-6662 Director Editorial Carlos Arturo Arias Sanabria Universidad Católica de Colombia

Apoyo editorial María Paula Méndez P. Universidad Católica de Colombia

Coordinador editorial John Fredy Guzmán Universidad Católica de Colombia

Diseño, montaje y diagramación Daniela Martínez Díaz

Divulgación y distribución Claudia Álvarez Duquino

REVISTA DE ARQUITECTURA (Bogotá)

Revista de acceso abierto, arbitrada e indexada

Publindex: Categoría B. Índice Bibliográfico Nacional IBN

ESCI: Emerging Source Citation Index

DOAJ: Directory of Open Access Journals

Redalyc: Red de Revistas Científicas de América Latina y el Caribe, España y Portugal

SciELO: Scientific Electronic Library Online - Colombia

Redib: Red Iberoamericana de Innovación y Conocimiento Científico

Ebsco: EBSCOhost Research Databases

Clase: Base de datos bibliográfica de revistas de ciencias sociales y humanidades

Latindex: Sistema Regional de Información en Línea para Revistas Científicas de América Latina, el Caribe, España y Portugal (Directorio y catálogo)

Dialnet: Fundación Dialnet - Biblioteca de la Universidad de La Rioja

LatinRev: Red Latinoamericana de Revistas Académicas en Ciencias Sociales y Humanidades

Proquest: ProQuest Research Library.

Miar: Matrix for the Analysis of Journals

Sapiens Research: Ranking de las mejores revistas colombianas según visibilidad internacional

Actualidad Iberoamericana: (Índice de Revistas) Centro de Información Tecnológica (CIT)

Google Scholar

Arla: Asociación de Revistas latinoamericanas de Arquitectura

COMITÉ EDITORIAL Y CIENTÍFICO

Ph.D. Erica Norma Correa-Cantaloube

Consejo Nacional de Investigaciones Científicas y Técnicas CONICET. Buenos Aires, Argentina

Ph.D. Teresa Cuerdo-Vilches

Instituto de Ciencias de la Construcción Eduardo Torroja. Madrid, España

Ph.D. Margarita Greene

Pontificia Universidad Católica de Chile CEDEUS - Centro de Desarrollo Urbano Sustentable. Santiago, Chile

Ph.D. Carmen Egea Jiménez Universidad de Granada, Granada, España

Ph.D. Clara Irazábal-Zurita University of Missouri. Kansas City, Estados Unidos

Ph.D. Beatriz García Moreno Universidad Nacional de Colombia. Bogotá, Colombia

M.Sc. Juan Carlos Pérgolis Valsecchi Universidad Piloto de Colombia. Bogotá, Colombia

Ph.D. Khirfan Luna University of Waterloo, Waterloo, Canada

Ph.D. Dania González Coure Universidad Tecnológica de La Habana. La Habana, Cuba

Ph.D. Fernando Vela-Cossío Universidad Politécnica de Madrid, Madrid, España

Ph.D. Débora Domingo-Calabuig Universitat Politècnica de València. Valencia, España

Ph.D. - HDR Jean Philippe Garric Université Paris I Panthéon-Sorbonne. París, France

Ph.D. Maureen Trebilcock-Kelly Universidad del Bío Bío. Concepción, Chile

Ph.D. Mariano Vázquez-Espí Universidad Politécnica de Madrid. Madrid, España

Ph.D. Denise Helena Silva-Duarte Universidade de São Paulo, São Paulo, Brasil

Ph.D. Luis Gabriel Gómez Azpeitia Universidad de Colima. Colima, México

Editorial

Av. Caracas N° 46-72, piso 5 Teléfono: (60 1)3277300 Ext. 5145 editorial@ucatolica.edu.co www.ucatolica.edu.co http://publicaciones.ucatolica.edu.co/





5 P Is Las conexiones interdisciplinarias en la investigación arquitectónica y urbana: un análisis de la Revista de Arquitectura (Bogotá)

Interdisciplinary Connections in Architectural and Urban Research: an Analysis of the *Revista de Arquitectura (Bogotá)*

Anna María Cereghino-Fedrigo

29 P Es Bosques y desarrollo urbano sostenible en Guayaquil Metropolitano: un análisis multiescalar y comparativo

Forests and Sustainable Urban Development in Metropolitan Guayaquil: a Multi-scalar and Comparative Analysis

Alina Delgado-Bohórquez • Carmen Ávila-Beneras • Katya Lorena Vasco-Palacios

53 P. Es La importancia de los aplicativos móviles para aprender sobre arquitectura bioclimática en la academia

The Importance of Mobile Applications for Learning About Bioclimatic Architecture in Academia

Hernando Gutiérrez-Rodríguez

75 P Es Evaluación de estrategias de enverdecimiento vertical en clima árido: el caso de las fachadas verdes

Evaluation of Vertical Greening Strategies in Arid Climates: the Case of Green Facades

Pablo Abel Suárez-Gómez • María Alicia Cantón-Ivanissevich • Érica Norma Correa-Cantaloube

91 P. S Complejidad y depuración morfológica en experiencias docentes desde la modelación prearquitectural: eterno retorno de las formas puras Complexity and Morphological Refinement in Teaching Experiences through Pre-Architectural Modeling: eternal Return of Pure Forms Ómar Cañete-Islas

109 P. PR Análise entre percepção de risco de desastres naturais com a satisfação do usuário no contexto

residencial

Analysis of Natural Disaster Risk Perception and User Satisfaction in Residential Context

Iolanda Geronimo Del-Roio • Beatrice Lorenz-Fontolan • Aline Ramos-Esperidião • Alfredo Iarozinski-Neto

123 P ES Resiliencia urbana y modelos cartográficos de prevención ante riesgo de deslizamientos de tierra, Ciudad de México

Urban Resilience and Cartographic Models for Landslide Risk Prevention, Mexico City

Óscar Daniel Rivera-González



135 P.	Método constructivo para una arquitectura vernácula en La Yerbabuena, Jalisco, México Construction Method for a Vernacular Architecture in La Yerbabuena, Jalisco, Mexico Alma-Alicia Robles-Ponce · Francisco José Martín del Campo-Saray ·
	José Francisco Armendáriz-López
151 P.	ES Estimación del confort térmico en espacios exteriores: evaluación del periodo frío en Ensenada, Baja California Calculation of Thermal Comfort in Outdoor Spaces: evaluation of the Cold Season in Ensenada, Baja California
	Elizabeth Martínez-Bermúdez • Julio César Rincón-Martínez
167 P.	Bibliometric Analysis of the Relationship between Stress and the Built Environment (1993-2023) Análisis bibliométrico de la relación entre el estrés y el entorno construido (1993- 2023)
	Ayşe Şahiner-Tufan • Reyhan Midilli-Sarı
100 -	
189 P.	Propuesta metodológica para la identificación de potenciales corredores verdes urbanos. Estudio de caso: Temuco, Chile Methodological Proposal for the Identification of Potential Urban Green Corridors. Case study: Temuco, Chile
	Roberto Moreno • Ángel Lora-González • Carmen Galán • Ricardo Zamora-Díaz
205 P.	Es Tras la recuperación de la quebrada Machángara en Quito After the Recovery of the Machángara Stream in Quito
	Matheo Vallejo • M. Lenin Lara-Calderón
219 P.	Metodología para valoración del patrimonio construido: una mirada desde la relación sol-edificio. Caso de estudio: Universidad del Valle Methodology for the Assessment of Built Heritage: a View from the Sun-Building Relationship. Case Study: Universidad del Valle
	Walter Giraldo-Castañeda • Alejandro Guerrero-Torrenegra • Andrés
	Felipe De Los Ríos-Arce
235 P.	 (Re)construcción arquitectónica del conjunto religioso de La Cruz de Zacate de Tepic: encrucijada de influencias Architectural (Re)construction of the Religious Complex of La Cruz de Zacate in Tepic: a Crossroads of Influences Raymundo Ramos-Delgado · Carlos E. Flores-Rodríguez
255 P.	📧 Metodologías participativas en arquitectura: las propuestas
	pioneras de Turner, Habraken y Alexander
	Participatory Methodologies in Architecture: pioneering Proposals by Turner, Habraken and Alexander
	Juan Santiago Palero